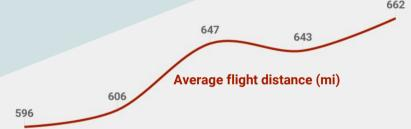
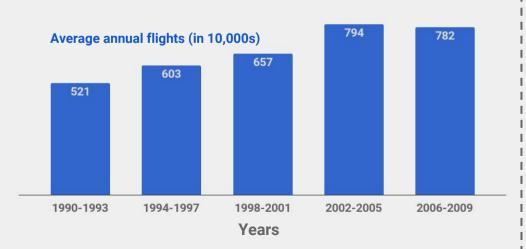
## America, in Flight

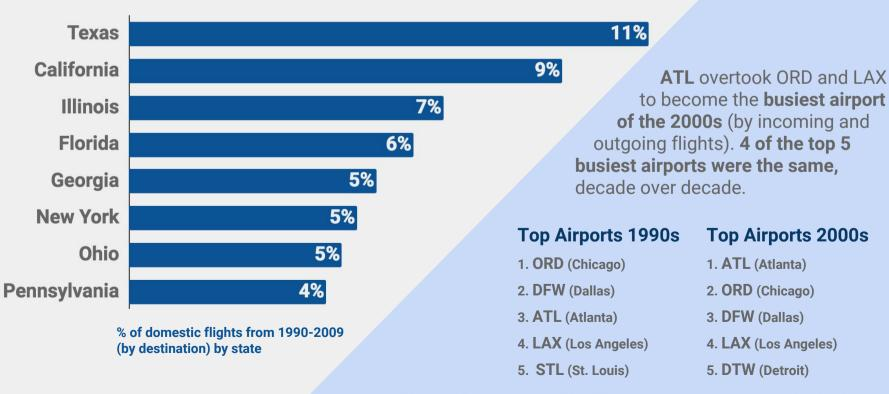
An analysis of Domestic flights 1990 - 2009

From 1990 through 2009 both average domestic flight distance and annual domestic flights increased. Note that while annual flights stagnated in 2006-2009, flight distance did not.





From 1990-2009 there were **134,277,303 domestic flights.** Below, we see the **top 8 destination states**. Combined, they **account for more than 50% of the air-traffic during this period**. In contrast, **2221 flights** (or .002%) **landed in Delaware,** where there is no major airport.



**<sup>1. &</sup>quot;Airport, airline and route data."** OpenFlights: Airport and airline data. Accessed May 06, 2017. <a href="https://openflights.org/data.html">https://openflights.org/data.html</a>.

<sup>2. &</sup>quot;US domestic flights from 1990 to 2009." Academic Torrents. Accessed May 06, 2017. http://academictorrents.com/details/a2ccf94bbb4af222bf8e69dad60a68a29f310d9a